Building Spelling Skills

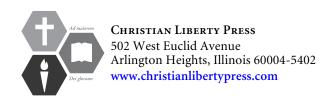
Book 8

Second Edition



Written by Garry J. Moes

All rights reserved. Copies of this workbook may be made by the purchaser for personal or immediate family use only. Reproduction or transmission of this product—in any form or by any means—for use outside of the immediate family is not allowed without prior permission from the publisher. Brief quotations embodied in critical articles or reviews are permitted.



Author: Garry J. Moes

Layout and editing: Edward J. Shewan and Jodee Kulp

Copyediting: Diane C. Olson

Graphics: Jodee Kulp @ Graphics Arts Services, Brooklyn Park, MN, and ClickArt Incredible Image

Pak 65,000, copyright © 1996 T/Maker Company

Cover design: Bob Fine

Cover image: David Ponton; copyright © 2009 DesignPics

All Scripture quotations are from the Authorized Version (King James Version) of the Bible unless otherwise noted. Quotations designated (NIV) are from *Holy Bible, New International Version*, Copyright © 1984, 1978, 1973 by the International Bible Society. Used with permission of Zondervan Bible Publishers.

ISBN: 978-1-935796-08-4 (print)

978-1-629820-89-7 (eBook PDF)

TABLE OF CONTENTS

PREF	FACE	V
LANG	GUAGE TREE DIAGRAM	<i>vi</i>
LEAR	RNING HOW TO SPELL WORDS	1
UNIT	1: Words of Greek Origin	2
UNIT	2: Verbs From Latin Ending With -ate	5
UNIT	3: Verbs From Latin Through French	8
UNIT	4: Nouns Derived From Arabic	.11
UNIT	5: Words From Celtic Languages	.14
UNIT	6: Words From the Dutch	.17
UNIT	7: Adjectives From Latin Through French	.20
UNIT	8: Adjectives From Latin Ending in -ous	.23
UNIT	9: More Words Derived From Latin	.26
UNIT	10: Words From the Greek Through the French	.29
UNIT	11: More Adjectives From Latin Through French	.32
UNIT	12: Words From Hebrew and Persian	.35
UNIT	13: Words From American Indian Languages	.38
UNIT	14: Words From Asiatic and African Languages	.41
UNIT	15: Americanisms of Spanish and French Origin	.44
UNIT	16: Adjectives From Latin Ending in -ant or -ent	.47
UNIT	17: Nouns From the Anglo-Saxon	.50
UNIT	18: Words From Scandinavian Languages	.53
UNIT	19: Words of French Origin	.56
UNIT	20: Words From the Italian	.59
UNIT	21: Words From the Spanish	.62
LIMIT	22. Unaltored Latin Words	65

UNIT 23: More Unaltered Latin Words	68
UNIT 24: Words of Greek Origin	71
UNIT 25: More Unaltered Latin Words	74
UNIT 26: More Words of Latin Origin	77
UNIT 27: Noun Suffixes of Various Origins	80
UNIT 28: Prefixes of Various Origins	83
UNIT 29: Synonyms Derived From Different Languages	86
UNIT 30: Synonyms Derived From Different Languages	89
UNIT 31: Synonyms Derived From Different Languages	92
UNIT 32: English Words With Common Greek/Latin Roots	95
UNIT 33: Words Used in Early English Poetry	98
UNIT 34: Words Used in English Literature	101
UNIT 35: Words From World Literature	104
UNIT 36: Review	107
UNIT FINAL TEST FORMS	109-120
BOOK 8 WORD LIST	121

PREFACE

Dear Teacher or Parent:

Book 8 of the *Building Spelling Skills* series is dedicated to the discovery of roots for the spelling of English words. Understanding the origins of words and word components is often a strong aid in learning and retaining the spelling of English words. Unlike some other, more homogeneous languages, English is a multifaceted tongue that has drawn upon the expressions of numerous other languages. This may account for the richness of our language.

Studying word origins has another benefit. In some modern nations that seem committed to new social, political, economic, and moral orders, deliberate attempts are frequently made to sever citizens from the past by means of language alterations. In some cases, these efforts are wholesome and radical in nature. The godly American wordsmith Noah Webster, in the introduction to his famous 1828 dictionary, explained the rationale for his effort. Among his concerns was preventing innovations in language that tend to cut contemporary readers, writers, and speakers from the meaning of what has been written in the past. Since our heritage is substantially a Christian one, it is imperative that modern students be able to retain an understanding of the historic languages that gave rise to this heritage. This book is intended to serve that purpose.

Exercises are provided that will require, in many cases, considerable dictionary work, since modern word definitions in some ways vary from the literal meanings that the root words had in their source languages. In some cases, elementary definitions are supplied in the lesson; in other cases, students will be required to use a standard dictionary. It is recommended that an unabridged dictionary that contains etymological information be available, although other standard reference dictionaries will suffice. It should be noted that in some of the lessons in which definitions for the words are provided, the meanings given are not always the best or most comprehensive definitions for the words as they are now commonly used. The sometimes cryptic definitions are intended to highlight the most basic denotations as they are derived from etymological roots. This is designed to help the student develop an ability to recognize meanings and spellings, based on word analysis techniques.

In lesson 2 of each unit, students are asked to demonstrate their vocabulary skills by using specified spelling words in sentences. Students should be instructed that they may use any form of the list word that best fits the context of their sentence. Writing sentences also gives students the simple opportunity to again spell their list words and to practice correctly spelling other words. Indeed, students are given numerous opportunities to write and rewrite each list word. Extensive practice, in the form of repetitive writing of the selected words, is a major tool in learning to spell English words.

Test pages are provided beginning on page 109, which students should use to write their words for the final test called for in lesson 5 of each unit.

Various word games and puzzles are included in some units. These are intended to guide the student into carefully recognizing the arrangement of letters and/or syllables in selected list words, an exercise that is important in light of the many irregularities in spelling the words of the English language.

Instructors are encouraged to keep reading and spelling in close fellowship with each other during the teaching process. It is also helpful to keep in mind that there are no shortcuts on the road to developing good spellers. Good spellers are developed by hard work and persistence on the part of both teacher and student.

The Staff of Christian Liberty Press Arlington Heights, Illinois 60004

LANGUAGE TREE

ANGLO-FRISIAN

Old Frisian Frisian

Old English (including West Saxon,

Kentish, & Anglian dialects)

Middle English Middle Scots

Ge-Pano-Carib

Hokan-Siouan

Nadene

Penitian

English (including British, Scottish,

American, Australian, New England, South African English, and Creoles)

OLD SAXON

Middle Low German

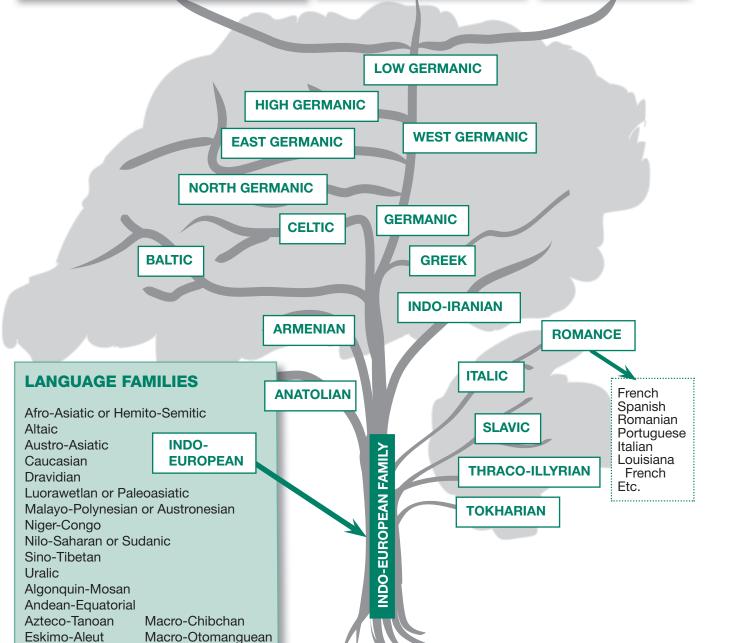
Plattdeutch (Modern Low German)

OLD LOW FRANCONIAN

Flemish

Dutch

Afrikaans



vi

Learning How To Spell Work

- 1. Look at the word. Study every letter.
- 2. Say the word to yourself.
- 3. Say it again aloud, and then spell it.
- 4. Copy the word on paper, naming the letters as you write.
- 5. Close your spelling book, and test yourself.

Write the word.

Do not worry if it is right the first time.

- 6. Open your spelling book again. Check the word.
- 7. Study the word one more time, and test yourself by writing the word again.



As with all your school work, always remember to ask God to help you learn and understand what you are doing.

Thank Him for His help with every lesson.

VERBS FROM LATIN ENDING WITH -ate

Unit 2

WORD LIST



fabricate fluctuate fascinate dissipate medicate lubricate cooperate punctuate invigorate perpetuate

enumerate emancipate decapitate discriminate investigate exaggerate anticipate mediate abrogate impersonate

LESSON 1

Study these list words using the study plan on page 1.

LESSON 2

Use these list words in sentences.

enumerate mediate fabricate dissipate

discriminate abrogate

- 1 Study the following information about the suffix -ate.

 The English suffix -ate is derived from the Latin suffix -atus. In verbs, the suffix -ate means: (examples in italics)
 - 1 to act in a specified way (negotiate, pontificate)
 - 2 to act upon in a specified way (assassinate, venerate)
 - 3 to cause to be modified or affected by (hyphenate, pollinate)
 - 4 to cause to become (activate, domesticate)
 - **5** to furnish with (substantiate, capacitate)

 to name or count one by one, to list
to furnish with grease or oil, to apply a lubricant to
to overstate, to represent as greater than actually the case
 to set free, to liberate
to abolish or annul by authority, to nullify
to foresee, to act in advance so as to forestall, to expect
 to act together toward a common purpose or goal
 to distinguish between things, to act prejudicially
to drive away, to scatter, to vanish by dispersion, to lose
to construct by assembling, to make up in order to deceive
to attract intensely, to hold spellbound
to shift irregularly, to waver, to move back and forth
to fill with life or vigor, to impart strength to, to animate
 to examine deeply, to make a systematic study of or inquire into
to assume the character or manner of another person
to help opposing sides reach an agreement, to bring about a settlement
to treat with or apply medicine
to cause to be unceasing, to keep a thing lasting forever
to modify written material with standard marks to clarify meaning
 to behead, to cut off the head of

answers may be a matter of opinion.

Exercise 2. Be as precise as you can in analyzing these meanings, even though some

LESSON 4

Our Living Language

1 Write each of your list words three times on a separate sheet of paper. Review your word list and take a practice test.



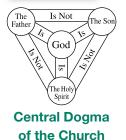
2 Study the language history below and be prepared to summarize it from memory.

Latin was the language of the ancient Romans. Although the language is now considered a "dead" language because no groups of people commonly speak it in the modern world, it lives on through its influences on many languages today. It is most commonly seen in words of the so-called "Romance" languages, a name that comes from the fact that Latin was the language of the "Romans." The Romance (or Roman influenced) languages of today include: Italian, Spanish, French, Portuguese, and Romanian. Latin became the dominant language of western Europe and much of the rest of the ancient world because the Roman Empire had spread so widely through military conquest. Latin itself developed from several other languages brought to the Italian peninsula by people who spoke Sanskrit, Greek, Germanic, and Celtic tongues. Under the influence of the Greek language and literature, Latin eventually became a great literary language and was used in much of the great poetry and prose of ancient times, from the third century B.C. until as late as the sixth century A.D. Latin remained the language of scholars through the Middle Ages and Renaissance (seventh–sixteenth centuries). It lived well into the twentieth century as the official language of the Roman Catholic Church, which still uses it in some of its official documents. The study of Latin today is useful, not only for purposes of learning and understanding the important ancient literature of the Romans, but also for understanding those modern languages, including English, which owe so much to Latin.

3	Add the su	ffix <i>–ion</i> to ma	ake nouns out	ot your list-word	d verbs. (Drop th	ne final,
	silent e .)	NOTE: List-V	word has not b	een hyphenated	I prior to this. W	hv?
	01101111 01.)	NOTEL ETOU	vora nao not b	oon ny pironatoa	i prior to triio. W	y .
						

LESSON 5

Review your word list and take your final test. Write the words in the spaces at the back of this book. Ask God for His help with your test, and thank Him for it when you have finished.



acme
tonic
synod
dogma
crisis

caustic phantom exodus synopsis diadem

epithet ecstasy phlegm paralysis apology monotony
enthusiasm
exhilarate
philanthropy
dietary

LESSON 1

Study these list words using the study plan on page 1.

LESSON 2

Use these list words in sentences.

dietary crisis monotony caustic enthusiasm synopsis

1 Write the singular and plural forms of these three list words. Carefully study the change in spelling from singular to plural.

SINGULAR	crisis	synopsis	paralysis
PLURAL	crises	synopses	paralyses

2 Based on the pattern illustrated by the three list words above, write the plurals of these words of Greek origin.

thesis	a statement given for consideration or argument
synthesis	the combination of parts into a whole
antithesis	direct contrast, opposition, the direct opposite
parenthesis	a punctuation mark () to enclose explanatory or qualifying remarks
hypothesis	a theory or assumption explaining a set of facts
analysis	separation of parts from the whole for study of the parts
ellipsis	omission of a word or phrase implied by context; the marks []
catharsis	the process of purging through release of hidden forces
catastasis	the dramatic climax of a play
prognosis	a prediction, especially about the course of a disease
hypnosis	an induced sleeplike state in which a subject accepts suggestions
metamorphosis	a transformation, a complete change
miosis	excessive contraction of the pupil of the eye
oasis	a fertile, watered area in the desert
psychosis	severe mental disorder involving withdrawal from reality
symbiosis	close, mutually beneficial relationship between two unlike organisms

- Rewrite these sentences substituting a single list word for the words in parentheses.
 - 1. The (church council) questioned the denomination's historic (body of doctrine).
 - 2. He hurled a (sharp or sarcastic) (term of abuse) at his enemies.

LESSON 4

Our Living Language

- Write each of your list words three times on a separate sheet of paper. Review your word list and take a practice test.
- 2 Rewrite these sentences substituting a single list word for the word or words in parentheses.
 - 1. He avoided milk because it seemed to produce (a thick mucus) in his throat.
 - 2. The cereal box listed certain (nutrition-related) information on its side panel.
 - 3. The dictator reached the (highest point) of his power after three years of ruling.
 - 4. There was a certain amount of (sameness that produces boredom) to Christy's job.
 - 5. Let me give you a (brief overview) of the (unstable state of affairs) we now face.
 - 6. Taylor knew he was wrong and owed his sister an (expression of regret).
 - 7. Casey always approached his work with a great deal of (fervor).
 - 8. Marcia was in a state of (extreme rapture and exaltation) after winning the contest.
 - 9. Andrew Carnegie was known for his (humanitarian generosity).
 - 10. The bishop placed the royal (crown) upon the head of the new queen.
 - 11. The phony doctor claimed his (liquid medicine) could cure muscle (loss of control).

LESSON 5

Review your word list and take your final test. Write the words in the spaces at the back of this book. Always remember to begin and end with prayer. Prayer plus study equals success.